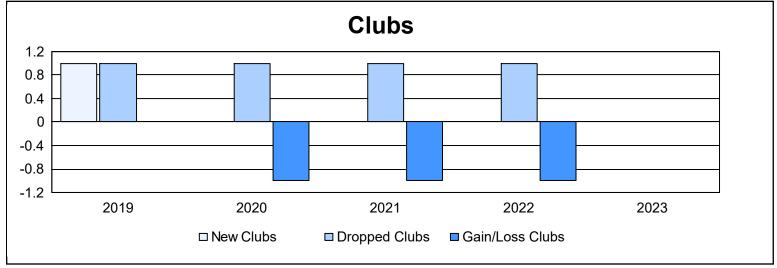
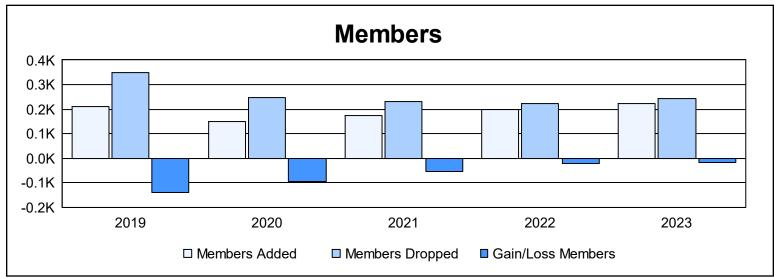
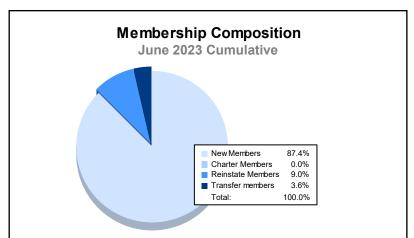
District 4 A2

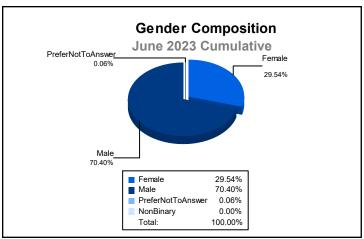
As of June 2023 Cumulative

Year	New Clubs	Dropped Clubs	Gain/ Loss Clubs	New Members	Charter Members	Reinstate Members	Transfer Members	Total Member Added	Total Members Dropped	Gain/ Loss Members
2018-2019	1	1	0	162	24	14	10	210	349	-139
2019-2020	0	1	-1	136	3	6	6	151	247	-96
2020-2021	0	1	-1	161	2	6	4	173	229	-56
2021-2022	0	1	-1	182	3	10	4	199	221	-22
2022-2023	0	0	0	195	0	20	8	223	242	-19
Average	0	1	-1	167	6	11	6	191	258	-66









MBR0065 Page 2 of 2 5/10/2024 0:26:33PM